

## Honeywell

### **CEILING FANS SERIES**

## Honeywell

**DISCOVER** OUR NEW COLLECTION OF CEILING FANS WHERE ELEGANCE MERGES WITH FUNCIONALITY.



#### **VERONA**



AVAILABLE OPT	TONS:		
HW-F-01-WH	White		
HW-F-01-SN	Satin Nickel		
SPECIFICATION	S		
Watts (High):	48		
Size:	32"		
Motor Finish:	Metal		
Motor Finish:	Iron + Copper (153*13	0*9 mm)	
ENERGY INFOR	MATION		
Airflow (CFM) whe	en operated at high speed:	2600	
Airflow (CFM):		1820	

200

0.401

#### **HOOVER**

RPM (High):


Amp (High):




	1
AVAILABLE OPTIO	NS:
HW-F-02-BK-220	Black
HW-F-02-WH-220	White
SPECIFICATIONS	
Watts (High):	62
Size:	52"
Motor Finish:	Metal
Motor Finish:	Iron + Copper (153*130*15 mm)
ENERGY INFORMA	TION

ENERGY INFORMATION	
Airflow (CFM) when operated at high speed:	4500
Airflow (CFM):	3105
RPM (High):	175
Amp (High):	0.516

Iluminaciones Técnicas S.A. Panama Headquarters 1 (888) 502-8432 Email: info@HoneywellLights-fans.com www.HoneywellLights-fans.com





©2024 ILUMINACIONES TECNICAS S.A. All rights reserved.


#### **FULTON**




AVAILABLE OPT	TIONS:		
HW-F-03-SN	Satin Nickel		
HW-F-03-BN	Brushed Nickel		
SPECIFICATION	IS		
Watts (High):	60.5		
Size:	52"		
Motor Finish:	Metal		
Motor Finish:	Iron + Copper 153*13	30*16.8 mm	
ENERGY INFOR	MATION		
Airflow (CFM) wh	en operated at high speed:	4580	
Airflow (CFM):		3204	
RPM (High):		198	
Amp (High):		0.499	



AVAILABLE OPTIO	NS:	
HW-F-04-0RB-220	OV Oil Rubbed Bronze	
SPECIFICATIONS		
Watts (High):	48	
Size:	42"	
Motor Finish:	Metal	
Motor Finish:	Iron + Copper (153*13	0*10 mm)
ENERGY INFORMA	TION	
Airflow (CFM) when o	perated at high speed:	3500
Airflow (CFM):		2450
RPM (High):		205
Amp (High):		0.4



Included



©2024 ILUMINACIONES TECNICAS S.A. All rights reserved.


#### **CALERA**




AVAILABLE OPTIO	NS:	
HW-F-05-BNW	Brushed Nickel	
SPECIFICATIONS		
Watts (High):	50W	
Size:	52"	
Motor Finish:	Metal	
Motor Finish:	Iron + Copper (153*13	0*15 mm)
ENERGY INFORMA	TION	
Airflow (CFM) when o	operated at high speed:	4530
Airflow (CFM):		3170
RPM (High):		170
Amp (High):		0.456



AVAILABLE OPTIC	DNS:	
HW-F-06-LWSN	Satin Nickel	
HW-F-06-WH	White	
HW-F-06-ORB	Oil rubbed bronze	
SPECIFICATIONS		
Watts (High):	60W	
Size:	52"	
Motor Finish:	Metal	
Motor Finish:	Iron + Copper (153*13	0*15 mm)
ENERGY INFORM	ATION	
Airflow (CFM) when	operated at high speed:	4580
Airflow (CFM):		3200
RPM (High):		178
Amp (High):		0.514





©2024 ILUMINACIONES TECNICAS S.A. All rights reserved.

The Honeywell trademark is used under license from Honeywell international Inc.

Honeywell makes no representations or warranties with respect to this product. Manufactured by Iluminaciones Técnicas S.A. Iluminaciones Técnicas S.A. Panama Headquarters 1 (888) 502-8432 Email: info@HoneywellLights-fans.com www.HoneywellLights-fans.com


#### **LUCCA**




AVAILABLE OPTIO	NS:	
HW-F-08-ORB	Oil rubbed bronze	
SPECIFICATIONS		
Watts (High):	50	
Size:	42"	
Motor Finish:	Metal	
Motor Finish:	Iron + Copper (153*13	0*12 mm)
ENERGY INFORMA	TION	
Airflow (CFM) when	operated at high speed:	4850
Airflow (CFM):		3388
RPM (High):		200
Amp (High):		0.225



AVAILABLE OPTIO	NS:	
HW-F-10-BN	Brushed Nickel	
SPECIFICATIONS		
Watts (High):	62	
Size:	52"	
Motor Finish:	Metal	
Motor Finish:	Iron + Copper (153*13	0*15 mm)
ENERGY INFORMA	ATION	
Airflow (CFM) when	operated at high speed:	4920
Airflow (CFM):		3440
RPM (High):		170
Amp (High):		0.524





Iluminaciones Técnicas S.A. Panama Headquarters 1 (888) 502-8432 Email: info@HoneywellLights-fans.com www.HoneywellLights-fans.com ©2024 ILUMINACIONES TECNICAS S.A. All rights reserved.

The Honeywell trademark is used under license from Honeywell international Inc.

Honeywell makes no representations or warranties with respect to this product. Manufactured by Iluminaciones Técnicas S.A.



AVAILABLE OPTIC	DNS:
HW-F-14-ORB	Oil Rubbed Bronze
SPECIFICATIONS	
Watts (High):	60
Size:	52"
Motor Finish:	Metal
Motor Finish:	Iron + Copper (153*130*15 mm)

ENERGY INFORMATION	
Airflow (CFM) when operated at high speed:	5110
Airflow (CFM):	3577
RPM (High):	175
Amp (High):	0.503

#### **CORAL**



AVAILABLE OPTIO	NS:	
HW-F-16-BN	Brushed Nickel	
SPECIFICATIONS		
Watts (High):	67	
Size:	52"	
Motor Finish:	Metal	
Motor Finish:	Iron + Copper 153*1	30*15mm
ENERGY INFORMA	TION	
Airflow (CFM) when	pperated at high speed:	4950
Airflow (CFM):		3460
RPM (High):		180
Amp (High):		0.396

Reverse Airflow: Yes LIGHT SOURCE Number of Lamps: 3 Light Bulb Usage: E27 Base (not included) Capacitor: 4.5/280V+5+6UF/250V Control: Pull chain Included Switch Housing Cap: ADDITIONAL INFORMATION Blades: Plywood Blades Blade Pitch: 10° Installation: Down Rod Only Down Rod: 1/2"\*4" Max Ceiling Angle: 18° Lead Wire: 20" Reverse Airflow: Yes LIGHT SOURCE

**ADDITIONAL INFORMATION** 

Plywood Blades

Down Rod Only 3/4"\*6"

18°

20"

Blades:

Blade Pitch: Installation:

Down Rod: Max Ceiling Angle:

Lead Wire:

Number of Lamps:

Light Bulb Usage:

Switch Housing Cap:

Capacitor: Control:



E27 Base (not included)

4.5UF/280V+5+6UF/250V

3

Pull chain

Included

#### **JOLIET**




AVAILABLE OPTIONS:		
HW-F-17-AB	Antique Brass	
SPECIFICATIONS		
Watts (High):	65	
Size:	52"	
Motor Finish:	Metal	
Motor Finish:	Iron + Copper (153*13	30*15 mm)
ENERGY INFORMATION		
Airflow (CFM) when operated at high speed:		4930
Airflow (CFM):		3452
RPM (High):		182
Amp (High):		0.51

#### **PHOENIX**



AVAILABLE OPTIONS:		
HW-F25-BR	Brown Finish	
SPECIFICATIONS		
Size:	36"	
Motor Finish:	Brown Finish	
Motor Finish:	153mm*130mm*9mm	
ENERGY INFORM	ATION	
Airflow (CFM) when operated at high speed:		
Airflow (CFM): 2209-3150		
RPM (High): 23	8	





#### **SKYE**



AVAILABLE OPTIONS:		
HW-F26-BR		
SPECIFICATIONS		
Watts (High):	40	
Size:	36"	
Motor Finish:	Metal	
Motor Finish:	Iron + Copper (153*1	30*9 mm)
ENERGY INFORMATION		
Airflow (CFM) when operated at high speed:		3300
Airflow (CFM):		2310
RPM (High):		270

0.34


#### **AURORA**


Amp (High):



AVAILABLE OPTIONS:			
HW-F32-SN	Satin Nickel		
SPECIFICATIONS	SPECIFICATIONS		
Watts (High):	57		
Size:	44"		
Motor Finish:	Metal		
Motor Finish:	Iron + Copper (153*13	0*10.2mm)	
ENERGY INFORMATION			
Airflow (CFM) when operated at high speed:		3890	
Airflow (CFM):		2720	
RPM (High):		215	
Amp (High):		0.48	

Iluminaciones Técnicas S.A. Panama Headquarters 1 (888) 502-8432 Email: info@HoneywellLights-fans.com www.HoneywellLights-fans.com





©2024 ILUMINACIONES TECNICAS S.A. All rights reserved.

The Honeywell trademark is used under license from Honeywell international Inc.

Honeywell makes no representations or warranties with respect to this product. Manufactured by Iluminaciones Técnicas S.A.

#### **SIERRA**




AVAILABLE OPTIONS:				
HW-F33-BN	Brushed Nickel			
SPECIFICATIONS	SPECIFICATIONS			
Watts (High):	45			
Size:	42"			
Motor Finish:	Metal			
Motor Finish:	Iron + Copper (153*13	0*10mm)		
ENERGY INFORMATION				
Airflow (CFM) when operated at high speed:		4050		
Airflow (CFM):		2835		
RPM (High):		188		
Amp (High):		0.38		

### **COVE**



AVAILABLE OPTIONS:		
HW-F37-WH	White	
SPECIFICATIONS		
Watts (High):	44	
Size:	42"	
Motor Finish:	Metal	
Motor Finish:	Iron + Copper (153*13	0*9mm)
ENERGY INFORMATION		
Airflow (CFM) when operated at high speed:		3221
Airflow (CFM):		2252
RPM (High):		210
Amp (High):		0.37





©2024 ILUMINACIONES TECNICAS S.A. All rights reserved.

The Honeywell trademark is used under license from Honeywell international Inc.

Honeywell makes no representations or warranties with respect to this product. Manufactured by Iluminaciones Técnicas S.A.

Iluminaciones Técnicas S.A. Panama Headquarters 1 (888) 502-8432 Email: info@HoneywellLights-fans.com www.HoneywellLights-fans.com

#### **FAYE**




AVAILABLE OPTIO	NS:	
HW-F38-WH	White	
SPECIFICATIONS		
Watts (High):	44	
Size:	30"	
Motor Finish:	Metal	
Motor Finish:	Iron + Copper (153*13	0*7.8mm)
ENERGY INFORMA	TION	
Airflow (CFM) when operated at high speed:		3322
Airflow (CFM):		2325
RPM (High):		230
Amp (High):		0.37

#### **FAYETTE**



AVAILABLE OPTIONS:			
HW-F-39-BK	Black		

SPECIFICATIO	NS
Size:	52"
Lamp Shade:	Pdma





## LIGHT SOURCE Source: LED 15W CCT: 3000K/4000K/6500K

Control: Remote Control Included
Switch Housing Cap: Included

#### **FREYA**



AVAILABLE OPTIONS:		
HW-F40-BN	Brushed Nickel	
SPECIFICATIONS		
Watts (High):	50	
Size:	52"	
Motor Finish:	Metal	
Motor Finish:	Iron + Copper (153*13	30*15mm)
ENERGY INFORMATION		
Airflow (CFM) when operated at high speed:		4672
Airflow (CFM):		3250
RPM (High):		175


0.424

#### **ELIO**

Amp (High):



AVAILABLE OPTIONS:		
HW-F41-SL	Silver	
HW-F41-BK	Black	
SPECIFICATIONS		
Watts (High):	54	
Size:	42"	
Motor Finish:	Metal	
Motor Finish:	Iron + Copper (153*13	30*18mm)
ENERGY INFORMATION		
Airflow (CFM) when operated at high speed:		4688
Airflow (CFM):		3281
RPM (High):		288
Amp (High):		0.45





#### **CAIRO**





AVAILABLE OPTIONS:				
Brushed Nickel				
Brown				
White				
76				
52"				
Metal				
Iron + Copper (188*16	1*14 mm)			
ENERGY INFORMATION				
operated at high speed:	4925			
	3450			
	168			
	0.63			
	Brushed Nickel Brown White 76 52" Metal Iron + Copper (188*16			

#### **JASPER**



AVAILABLE OPTIO	NS:		
HW-F-49-WH	White		
HW-F-49-BK	Black		
SPECIFICATIONS			
Watts (High):	58		
Size:	56"		
Motor Finish:	Metal		
Motor Finish:	Iron + Copper (172*14	5*14 mm)	
ENERGY INFORMA	TION		
Airflow (CFM) when	operated at high speed:	4857	
Airflow (CFM):		3410	
RPM (High):		300	





#### **CULLMAN**



AVAILABLE OPTIONS:	
HW-F-47-SN-SN	Satin, Nickel
HW-F-47-SN-LW	Light Wood
SPECIFICATIONS	
Size:	52"
Lamp Shade:	Glass
Motor:	DC motor with reversal function 110V/240V 50hz/60hz




#### **FLORENCE**



### AVAILABLE OPTIONS: HW-F-50-DW Matt Black Finish

SPECIFICATIONS	
Size:	52"
Lamp Shade:	Glass
Motor:	DC motor with reversal function 110V/240V




#### **DULUTH**





#### **AVAILABLE OPTIONS:**

HW-F-51-SN Satin, Nikel

SPECIFICATION	S
Size:	52"
Lamp Shade:	Glass
Motor:	Dc motor 110V/240V







#### **BUTLER**




#### AVAILABLE OPTIONS:

HW-F-53-WH Matt white

#### **SPECIFICATIONS**

Size: 52" Lamp Shade: Glass

Motor: DC motor 153\*12mm with reversal function 110V/240V 50hz/60hz



Blades. Flywood Blad

Reverse Airflow: Yes

LIGHT SOURCE
Light Source: LED 15W

Control: Remote Control Included

Switch Housing Cap: Included

#### **ANNISTON**



AVAILABLE OPTIONS:		
HW-F-54-SN	Satin Nickel	
HW-F-54-WH	White	
CDECIEICATION		

SPECIFICATIONS	
Size:	52"
Lamp Shade:	Glass
Motor:	DC motor 110V/240V 50hz/60hz



Blades: ABS Blades

Reverse Airflow: Yes

LIGHT SOURCE

Source: LED 15W

Control: Remote Control Included

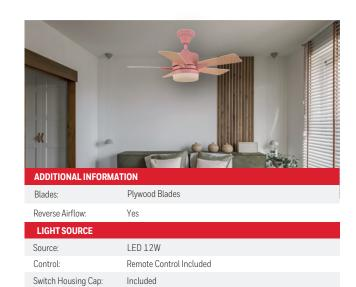
Switch Housing Cap: Included

#### **ZANE**



AVAILABLE OP	TIONS:
HW-F-58-PK	Pink

SPECIFICATION	ıs
Size:	35"
Lamp Shade:	Glass
Motor:	DC motor 110V/240V 50hz/60hz




#### **BELLEFONTE**



### AVAILABLE OPTIONS: HW-F-62-BK Matt Black

SPECIFICATIONS:	
Size:	52"
Lamp Shade:	Glass
Motor:	DC motor 110V/240V 50hz/60hz



#### **KIP**



#### AVAILABLE OPTIONS:

HW-F-67-BK

Black

SPECIFICATIO	NS
Size:	42"
Lamp Shade:	Glass
Motor:	DC motor 110V/240V 50hz/60hz



Blades: Solid wood Blades

Reverse Airflow: Yes

LIGHT SOURCE	
Source:	LED 15W
Control:	Remote Control Included
Switch Housing Can:	Included

#### **THORNE**



#### **AVAILABLE OPTIONS:**

HW-F-69-BK Matt Black

SPECIFICATIONS	i e e e e e e e e e e e e e e e e e e e
Size:	52"
Lamp Shade:	Glass
Motor:	DC motor 110V/240V 50hz/60hz



Blades: ABS Blades

Reverse Airflow:

LIGHT SOURCE	
Source:	LED 15W
Control:	Remote Control Included
Switch Housing Cap:	Included

#### **KORA**



#### **AVAILABLE OPTIONS:**

HW-F-70-BK Matt Black

SPECIFICATION	s
Size:	52"
Lamp Shape:	Glass
Motor:	DC motor 110V/240V 50hz/60hz



Blades: Solid Wood Blades

Reverse Airflow: Yes

#### LIGHT SOURCE

Source: LED 15W

Control: Remote Control Included

Switch Housing Cap: Included

### **ELLE**



AVAILABLE OPTIONS	š:
HW-F-71-SN-WH	White
HW-F-71-SN-LW	Light Wood
SPECIFICATIONS	
Size:	52"
Lamp Shade:	Glass
Motor:	DC motor 110V/240V 50hz/60hz



DI I	DI IDI I
Rlades:	Plywood Blades

Reverse Airflow: Yes

LIGHT SOURCE	
Source:	LED 15W

Remote Control Included Switch Housing Cap: Included

#### **JUNA**



#### **AVAILABLE OPTIONS:**

HW-F-72-BK Black

SPECIFICATIONS	
Size:	26"
Lamp Shape:	Glass
Motor:	DC motor 110V/240V 50hz/60hz



Blades: Plywood Blades

Reverse Airflow: Yes

#### LIGHT SOURCE

Source: LED 45W

Control: Remote Control Included

Switch Housing Cap: Included

### **VENTUS**



#### AVAILABLE OPTIONS:

HW-F-76-SN Satin Nickel

SPECIFICATIONS	
Size:	52"
Lamp Shade:	Glass
Motor:	DC motor 110V/240V 50hz/60hz



Blades: Plywood Blades

Reverse Airflow: Yes

#### LIGHT SOURCE

Source: LED 15W

Control: Remote Control Included

Switch Housing Cap: Included

#### **ANDREA**



#### **AVAILABLE OPTIONS:**

HW-F-82-WH Matt White

SPECIFICATIONS	
Size:	52"
Lamp Shade:	Glass
Motor:	DC motor 153*12 mm 120V-240V 50hz/60hz



Reverse Airflow:	Yes
LIGHT SOURCE	
Source:	LED 12W
Control:	Remote Control Included
Switch Housing Cap:	Included

### **NOCTUA**



#### **AVAILABLE OPTIONS:**

HW-F-83-BK Matt Black

SPECIFICATIONS		
Size:	52"	
Lamp Shade:	Glass	
Motor:	DC motor 110V-240V 50hz/60hz	



 Reverse Airflow:
 Yes

 LIGHT SOURCE
 Source:

 LED 15W
 Control:

 Remote Control Included

 Switch Housing Cap:
 Included

#### **TIBER**



#### **AVAILABLE OPTIONS:**

HW-F-84-WH Matt White

SPECIFICATIONS		
Size:		52"
Lamp Sh	ape:	Glass
Motor:	DC mot	or 153* 12mm 120V/ 240V 50hz/60hz



Blades: Plywood Blades

Reverse Airflow: Yes

LIGHT SOURCE

Source: LED 15W

Control: Remote Control Included

Switch Housing Cap: Included

#### **CAELIA**



#### **AVAILABLE OPTION S:**

HW-F-85-SN Satin Nickel

SPECIFICATIONS	
Size:	52"
Lamp Shape:	Glass
Motor:	DC motor 153*12mm 120V/ 240V 50hz/60hz



Reverse Airflow: Yes

LIGHT SOURCE

Source: LED 20W

Control: Remote Control Included

Included

Switch Housing Cap:

#### **LUXOR**



#### **AVAILABLE OPTIONS:**

HW-F-87-BK Black

SPECIFICATION	s
Size:	52"
Lamp Shade:	Glass
Motor:	DC motor 153*15mm110V/240V



blades: Abs blades

 Reverse Airflow:
 Yes

 LIGHT SOURCE

 Source:
 LED 15W

 Control:
 Remote Control Included

 Switch Housing Cap:
 Included

#### **ASTREA**



#### **AVAILABLE OPTIONS:**

HW-F-88-SN Satin, Nickel

SPECIFICATIONS	S
Size:	52"
Lamp Shade:	Glass
Motor:	DC motor 153* 15mm 110V/240V



Reverse Airflow: Yes

LIGHT SOURCE

Light Bulb: E27 X2

Control: Remote Control Included

Switch Housing Cap: Included

#### **SIENA**



#### **AVAILABLE OPTIONS:**

HW-F-93-WH Matt White

SPECIFICATION	NS
Size:	52"
Lamp Shade:	Acrylic
Motor:	DC motor 153*15mm 110V/240V 50hz/60hz



Blades: Solid Wood Blades

Reverse Airflow: Yes

#### LIGHT SOURCE

Source: LED 15W

Remote Control Included Control:

Switch Housing Cap: Included

#### **AREZZO**



#### **AVAILABLE OPTIONS:**

HW-F-94-WH Matt White

eп	EC	147	c۸	т	ON
ЭP	EU	144	UΑ	***	UN

Size: 52"

Lamp Shade: Glass

DC motor 153\*15mm 110V/240V 50hz/60hz Motor:



Blades: Solid Wood Blades

Reverse Airflow: Yes

#### LIGHT SOURCE

Source: LED 15W

Control: Remote Control Included

Switch Housing Cap: Included

### **CUSCO**



#### AVAILABLE OPTIONS:

HW-F-95-SN Satin, Nickel

SPECIFICATIONS	5
Size:	52"
Lamp Shade:	Glass
Motor:	DC motor 153*15mm 110V/240V 50hz/60hz



Blades: Solid Wood Blades

Reverse Airflow: Yes

LIGHT SOURCE	
Source:	LED 15W
Control:	Remote Control Included
Switch Housing Can:	Included


### **GIZA**



AVAILABLE OPTIONS:
--------------------

HW-F-96-WH White

SPECIFICATIONS	
Size:	42"
Lamp Shade:	Acrylic
Motor	DC motor 153* 15mm 110V/240V 50hz/60hz



LIGHT SOURCE

Source: LED 36W

Control: Remote Control Included

Switch Housing Cap: Included

#### **PERUGIA**



### AVAILABLE OPTIONS: HW-F98-WH Matt White

SPECIFICATIONS	S
Size:	52"
Lamp Shade:	Acrylic White
Motor:	DC motor 153*12mm 40W 120V/240V 50hz/60hz
Airflow (CFM):	6300
RPM (High):	180



LIGHT SOURCE	
Source:	LED 12W 2700K/3500K/6000K
Control:	Remote Control Included
Switch Housing Cap:	Included

### **VALETTA**



AVAILABLE OPT	IONS:		
HW-F-99-WD	Wood Grain		

SPECIFICATION	IS
Size:	52"
Lamp Shade:	Acrylic
Airflow (CFM):	7000
RPM (High):	160



LIGHT SOURCE	
Source:	LED 18W 2700K/3500K/6000K
Control:	Remote Control Included
Switch Housing Cap:	Included

#### **KYOTO**




AVAILABLE OPTIONS:	
HW-F-101-BK	Matt Black
HW-F-101-BR	Matt Brown
SPECIFICATIONS	
Size:	52"
Lamp Shade:	Acrylic White
Motor:	DC motor 153*16 40W 120V-240V 50hz/60hz



LIGHT SOURCE		
Source:	LED 18W	3000K/4200K/6200K
Control:	Remote Contro	lIncluded



HW-F-104-SL-WH	Silver
SPECIFICATIONS	
Size:	52"
Lamp Shade:	Acrylic
Motor:	DC motor 110V/240V 50hz/60hz



HW-F-104-BK-DW Dark Wood

#### **BRISA**



#### **AVAILABLE OPTIONS:**

HW-F-107-WH White

HW-F-107-COF Coffee

#### SPECIFICATIONS

Size:	48"		
Wattage:	36W		



	_		_		-	_
ш	CL	ЭΤ	SO	181	or	Б.
_	ш	ш	JU	<u>u</u>	w	-

Source:	LED 36 W 3000K/4200K/6000K
Control:	Remote Control Included

### **UFO**



AVAILABLE OPTION	IS:
HW-F-108-W-LW	Light Wood
H-F-108-W-DW	Dark Wood
H-F-108-WH	White
SPECIFICATIONS	
SPECIFICATIONS Wattage:	44W
	44W DC 15W 110-240V/50-60hz



LIGHT SOURCE	
Source:	CCT 3000K/4000K/6000K
Switch Housing Cap:	Included
Control:	Remote Control Included

#### **AUSTIN**

Motor: Motor Size:




AVAILABLE OPTIONS:		
HW-F-109-BK	Black	
HW-F-109-WH	White	
SPECIFICATIONS		
Wattage:	36W	
Motor:	DC 15W 110V/240V 50hz/60hz	

D 510"H 170mm



LIGHT SOURCE	
Source:	LED 36 W 3000K/4200K/6000K
Control:	Remote Control Included
Switch Housing Cap:	Included





# Honeywell

### **EXHIBITIORS**

THIS HONEYWELL DISPLAY UNIT WILL COMPLETELY ENHANCE AND STYLIZE YOUR STOREFRONT WHILE OFFERING A WIDE RANGE OF PRODUCTS.